

SAVETIME & ENERGY BY ORDERING MATS ONLINE

ANYONE WHO'S EVER HAD AN ORDER GO WRONG KNOWS HOW EASILY IT CAN HAPPEN.

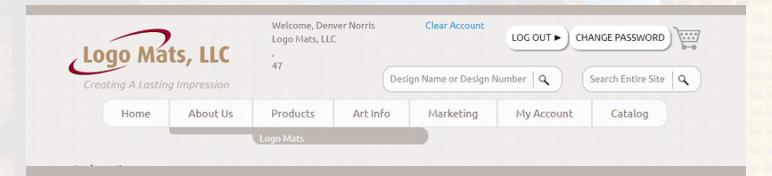
Between relaying information over the phone and sending files back and forth, mistakes are sometimes made – through no fault of your own. That's why Logo Mats offers online ordering. Now you can have the convenience of ordering right from your computer and sending over all of your information at once, all in one place. Miscommunications can be a thing of the past. To get you started, we're sharing this handy guide on how easy ordering online can be. We'll walk you through the process from start to finish so you can order custom mats for your customers fast and efficiently as soon as possible. Let's begin!



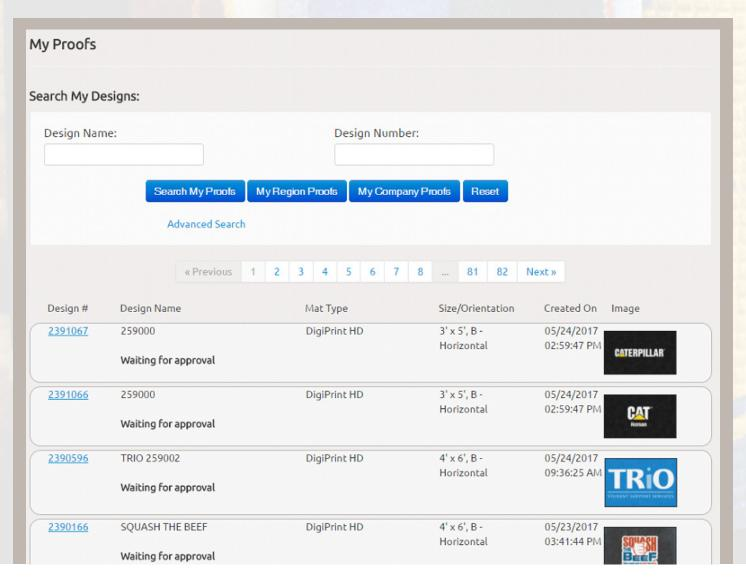
ASI: 67849 PPAI: 243322 SAGE: 67266 UPIC: Matlogo



First, log in to your distributor account on Logo Mats' website. Once logged in, most resources will be under the My Account tab.




Under My Account you will select My Proofs.

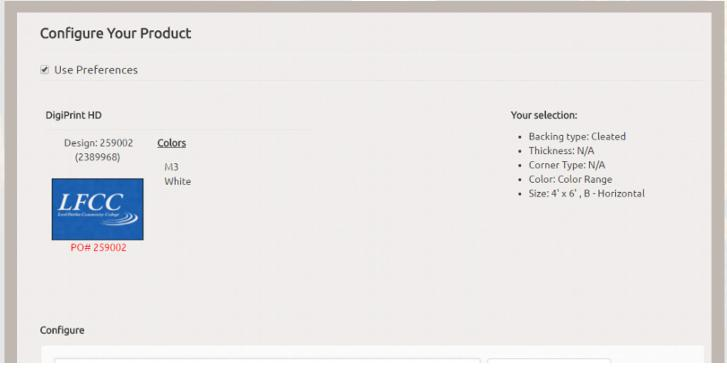




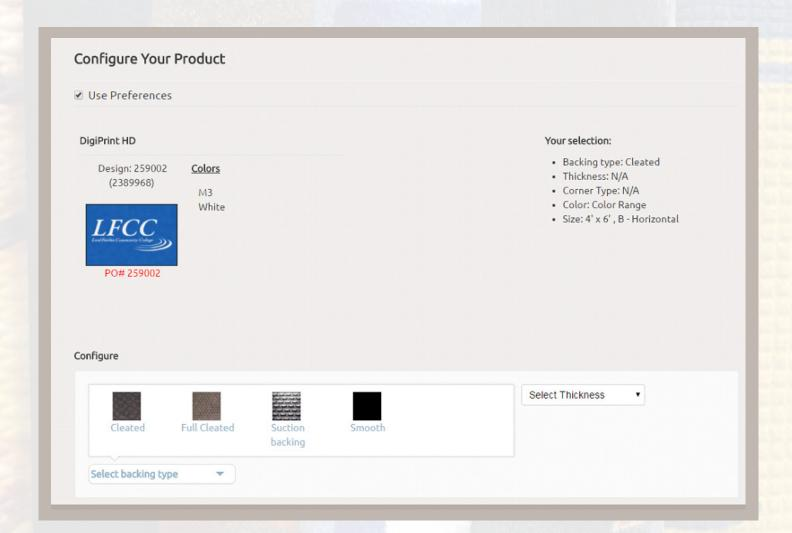
Click on the design number you would like to order. You will see several options on the proof page.



If you are ready to order, click the Click to Order button.







In this section, you will select the backing type and rubber thickness for your order. All your options will be right in front of you, making it easy to select the best ones for your customers.



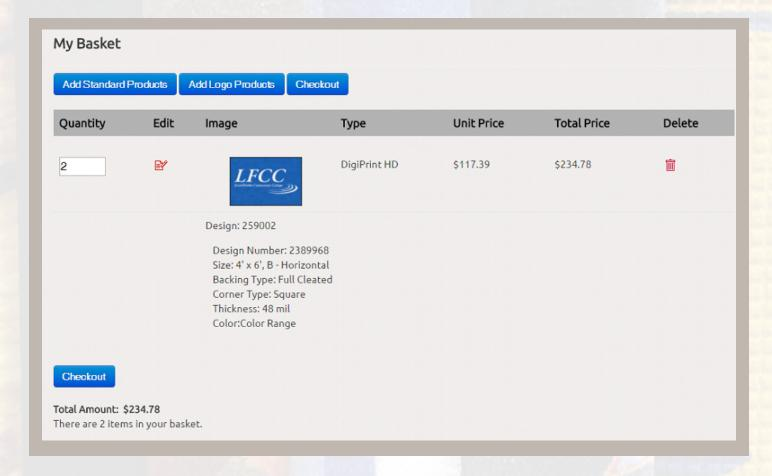
This is also where you will input the quantity.

Configure			
Full Cleated	▼ 48 mil	•	
Quantity			
Quantity: 2			
Each: \$117.39 Total: \$234.78			
Add to basket	Add to standard order form		
Extra Information	on:		
			_6

Click Add to basket.



You'll be taken to this screen to preview your basket.



Review your order and click Checkout if everything looks good. Unlike ordering over the phone, ordering online gives you the option to double-check your order details, giving you a chance to spot mistakes before they happen.

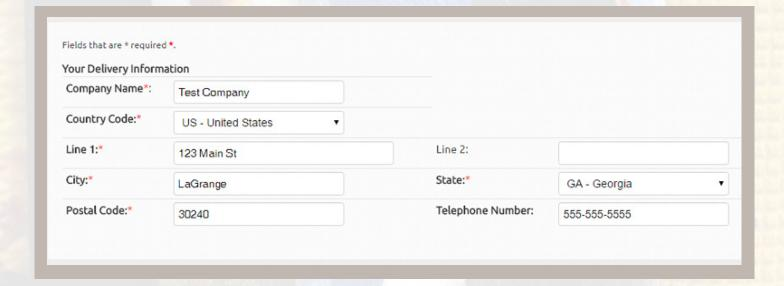


The next page is where you will input delivery information.

If the order is drop-shipping to your customer, you will select Other.



Then input the address information.





You will then enter your PO, company name and any comments you want to appear on the order.



If on terms, select Bill My Account. If not on terms, select Credit Card Payment.

And you're done! Your order will be sent Logo Mats and entered into production. It's that easy. Give online ordering a try today and see how much time and energy you can save when ordering custom mats for your customers.

For more information, visit www.logomatsllc.com or call 888-628-7462.

Logo Mats LLC | asi/67849





